








INCLUSIVE



### LOGO USAGE

**PRIMARY LOGO** 



**SECONDARY LOGO** 

EZDOCK.

#### REVERSE



#### A FEW GOOD RULES



To avoid crowding the logo with other text or imagery—an "area of isolation" (AOI) is the minimum amount of space to remain free of other imagery, measured by the width of the EZ Dock "E."



# LOGO LOCK-UPS FOR PARTNERS

#### **REGIONAL EZ DOCK**



#### **VERTICAL PARTNER LOCKUP**





Width of partner logo should be equivalent to the EZ Dock logo.

#### **HORIZONTAL LOGO LOCKUP**



Height of partner logo should be equivalent to the EZ Dock logo.

### **SECONDARY USAGE**

These are not neant to replace the logo, but to work in conjunction as standalone elements when appropriate.







# **TYPOGRAPHY**

DIN font

ABCDEFGHIJKLMNOPQRSTUVWXYZ abcdefghijklmnopqrstuvwxyz 123456789!?@#\$%&()\*

#### DIN font family weights:

DIN Extra Light	DIN Extra Light Italic
DIN Light	DIN Light Italic
DIN Regular	DIN Regular Italic
DIN Medium	DIN Medium Italic
DIN Demi	DIN Demi Italic
DIN Bold	DIN Bold Italic
DIN Black	DIN Black Italic

### **COLOR PALETTE**



# MAIN HEADER PRODUCT NAME

### **Body Copy Header**

Using our innovative floating dock design, we've engineered a flexible, easy-to-use launch that makes getting into your kayak or canoe quick and simple. No matter if you're a beginner or a seasoned veteran who needs a little extra assistance, the EZ Kayak Launch allows people of all skill levels to enter and exit with ease. Best of all, you can extend your season into the cooler month

# Here It Is Again

You can add convenient accessories, including a Handrail System that makes it easier to port stand-up paddleboards, canoes or two-person kayaks and a Slide Bunk Kit that protects the bottom of some watercraft as well as the port itself. You can also add our Kayak Storage Straps to securely store your kayak right against the launch.

# EZ Launch<sup>®</sup> – Commercial

A first in the industry, the EZ Launch Accessible Transfer System for kayaks and canoes provides individuals with disabilities accessibility that exceeds the minimum requirements of the Americans with Disabilities Act (ADA). The easy-to-use transfer bench and transfer slide boards allow users to simply sit, slide over and drop down, then use the side rails to pull off or back on. The customizable system is ideal for people of ALL abilities, providing extra stability launching and docking a kayak or canoe.

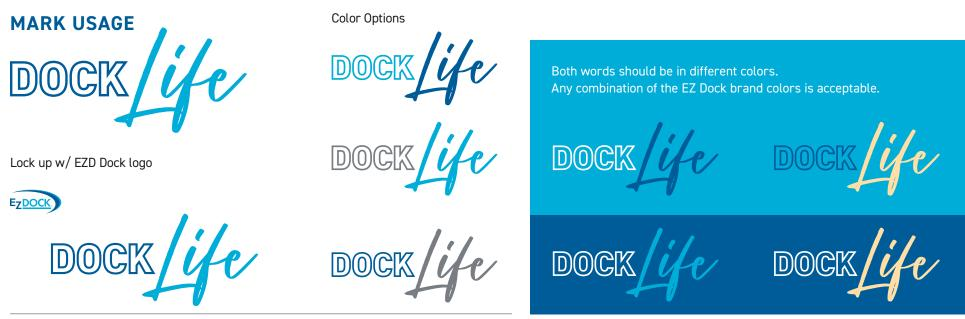
The innovative one-piece design of this kayak docking system adjusts to changing water levels and incorporates built-in launch-assist paddle notches for stable entry and exit and easy launching and docking. A wider format with a V-shaped entry centers kayaks or canoes for smoother and more consistent launches. And, since it connects seamlessly with standard and low-profile EZ Dock sections or any other traditional dock, the EZ Kayak Launch can be installed virtually anywhere.

### **A LIST OF THINGS**

- Stuff part one
- Stuff part two
- Stuff part three

### **ADDITIONAL LIST**

- Two skid bunk options to fit a variety of hull shapes and sizes
- Up to three additional keel rollers for longer boats
- Supplemental flotation kit for added buoyancy
- Optional side extensions for additional walk-around room
- Flip-up front cleat to secure the boat to the port



# **TYPOGRAPHY**

The Astise font

ABCDEFGHTTKLMNOPQRSTUNWXYZ

abcdefghijklmnopgrsturverz 123456789 !? @#\$% &()\*

The Dock Life, script font treatment should be used in a header instance only, never in body company. The Astise font should be used in a minimal capcity to emphasize or contrast words in a header. The DIN Extra Bold, font should accompany The Astise font

### **USE EXAMPLES**



To develop practical, attractive, eco-friendly dock systems designed for people who actually use the water and live life on their docks. No more one-size-fits all solutions. No more splinters, burned feet, or worries about disintegrating docks. No more investments washed away with each storm.




Enter to WIN an EZ Dock Aegis, 280, or VXP



EZDOCK.





EZ Dock's polyethylene dock sections offer unmatched performance when it comes to modular docking solutions. Our revolutionary design is durable, slip-resistant, and low maintenance to help ensure an enjoyable time on the water.

- 100% virgin linear low-density polyethylene (LLDPE)
- UV Ray resistant
- Slip resistant pattern
- Unique pylon (chamber) design
- · Rotationally molded, to allow no seams or connection points
- 62.5 lbs. per square foot, including dead load







ade for 30 year

EZ Dock, Inc. | 878 HWY 60, Monett, MO 65708 | US/Canada - 1-800-654-8168 | Europe +46 (0) 380 47 300 | International +1-417-235-2223 (C) 2022 EZ Dock, Inc. All rights reserved.

